


This brochure is purely conceptual in nature and is by no means a legal offering. The company reserves the right to change, delete or add any specifications or plans. All pictorial representation is subject to change.





2 BHK homes from 1166 sq ft to 1359 sq ft 3 BHK homes from 1458 sq ft to 1558 sq ft

## Affordable Luxury in HSR Layout





# Key Highlights

Lake and Park Views Vasthu Compliant No Common Walls World Class Amenities Power Back up 24Hrs Security with CCTV Video Surveillance Rain Water Harvesting Water and Sewage Treatment Plants




# **Amenities**






Multipurpose Hall Swimming Pool with Toddler Bay Well Equipped Gym Health Spa (steam room, sauna and jacuzzi) Indoor Games like Billiards and Table Tennis Children's Play Area Meditation / Yoga Room Basketball Hoop Jogging Track Designer Landscape

Structural Specifications		
Structure	RCC frames structure with solid block masonry	
Internal	Lime finish with interior acrylic emulsion paint	
External	External plaster with sponge finish exterior long lasting waterproof Ace paint	
Flooring Living/Dining/Bedroom/Kitchen	Light colored vitrified tile flooring	
Utility/Toilet/Balconies	Anti Skid tiling and dado upto 7' of ceramic tiles in washroom	
Lobby/Corridor/Staircase	Granite flooring in corridor and staircase	
Doors and Windows Specifications		
Main Door	Teak wood frame with teak veneer moulded panel door shutter	
Internal Door	Laminated flush door shutter with sal wood door frame	
Window	2 track Al windows and shutters with powder coated grills	





Electrical Specifications		
Wiring	Concealed copper wiring with flame resistance low smoke(FRLS), PVC insulated wire of superior make	
Switches	Modular switches of superior brand like Anchor Roma or equivalent	
TV & telephone points	TV points in living room and master bedroom and Telephone points in living room.	
Intercom	Intercom facility to all units via EPABX connected to security	
Lift	3 lifts of 8 person capacity of Schindler or equivalent make	
Fittings Specifications		
Kitchen	Stainless steel sink with drained board, polished black granite platform. Glazed tile dadoing upto 2' height above platform.	
Toilets	Provision for Geyser, Exhaust fan in all toilets	
Bathroom	CP Jaquar or equivalent make	
Sanitary Ware	Hindware or equivalent make	

#### SUPER BUILT UP AREA - 1192.02 Sq ft



## Flat 102, 202, 302, 402





## Flat 101, 201, 301, 401





T

SUPER BUILT UP AREA - 1206.24 Sq ft

Flat 104, 204, 304, 404



#### SUPER BUILT UP AREA - 1244.66 Sq ft



### Flat 103, 203, 303, 403



## SUPER BUILT UP AREA - 1224.10 Sq ft



#### SUPER BUILT UP AREA - 1166.40 Sq ft



Flat 105, 205, 305, 405

#### SUPER BUILT UP AREA - 1294.94 Sq ft



Flat 107, 207, 307, 407

SUPER BUILT UP AREA - 1304.95 Sq ft



## Floor Plans



Flat 108, 208, 308, 408



Flat 112, 212, 312, 412

#### SUPER BUILT UP AREA - 1458.72 Sq ft

#### SUPER BUILT UP AREA - 1533.89 Sq ft



#### Flat 109, 209, 309, 409

#### SUPER BUILT UP AREA - 1275.31 Sq ft



# ENTRY

Flat 113, 213, 313, 413

#### SUPER BUILT UP AREA - 1533.89 Sq ft



#### Flat 110, 210, 310, 410

tin the



#### Flat 114, 214, 314, 414

#### SUPER BUILT UP AREA - 1345.28 Sq ft

SUPER BUILT UP AREA - 1558.80 Sq ft



# SUPER BUI



#### SUPER BUILT UP AREA - 1470.14 Sq ft



Flat 115, 215, 315, 415

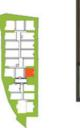
Floor Plans



SUPER BUILT UP AREA - 1247.38 Sq ft

### Flat 118, 218, 318, 418





#### SUPER BUILT UP AREA - 1558.80 Sq ft



Flat 117, 217, 317, 417



SUPER BUILT UP AREA - 1190.28 Sq ft

#### SUPER BUILT UP AREA - 1296.00 Sq ft

Flat 119, 219, 319, 419

